

Who Won Black Friday Week?

After a year like no other, manufacturers and retailers in the technology and durables market had to adapt quickly to win the Black Friday battle for the customer. With a significant share of shopping experiences around the world taking place entirely online, just how were sales impacted?

This infographic covers the key learnings and trends observed in Belgium across the period, outlining what it took for brands to win and where the opportunities might lie ahead.

Sales in Black Friday week were slightly negative compared to last year's figures

Sales across all technical consumer goods categories in Belgium







Turnover generated

Week-on-week growth for week 48 2020 vs. week 48 2019

Sales value in week 48 vs. last 52 week average

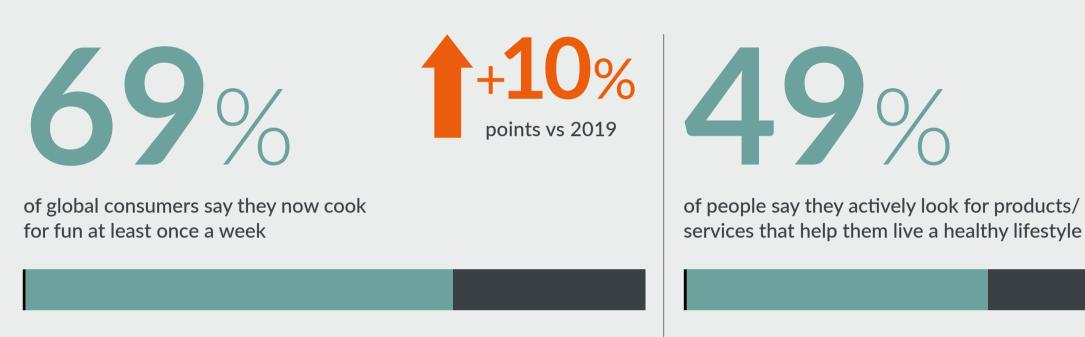
Week-on-week growth for week 48 vs. week 47 2020

GfK Market Intelligence: Sales Tracking, weekly data, 2020

But shopping behaviour and consumer demands have changed radically



With consumers adjusting to the 'new normal', the impact of Covid-19 is apparent in their purchasing decisions



GfK Consumer Life Study 2020

GfK Consumer Life Study 2020

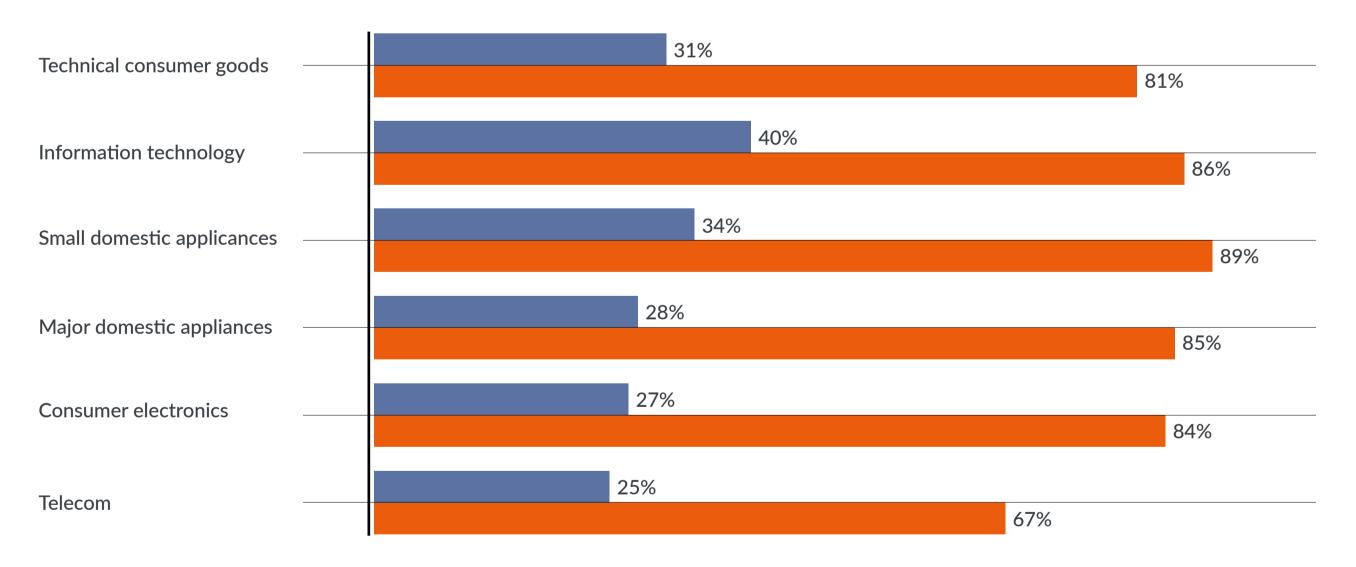
Three winning product groups in Belgium

Sales value growth compared to week 48 2019



GfK Weekly Market Intelligence: Sales Tracking, weekly data, 2020

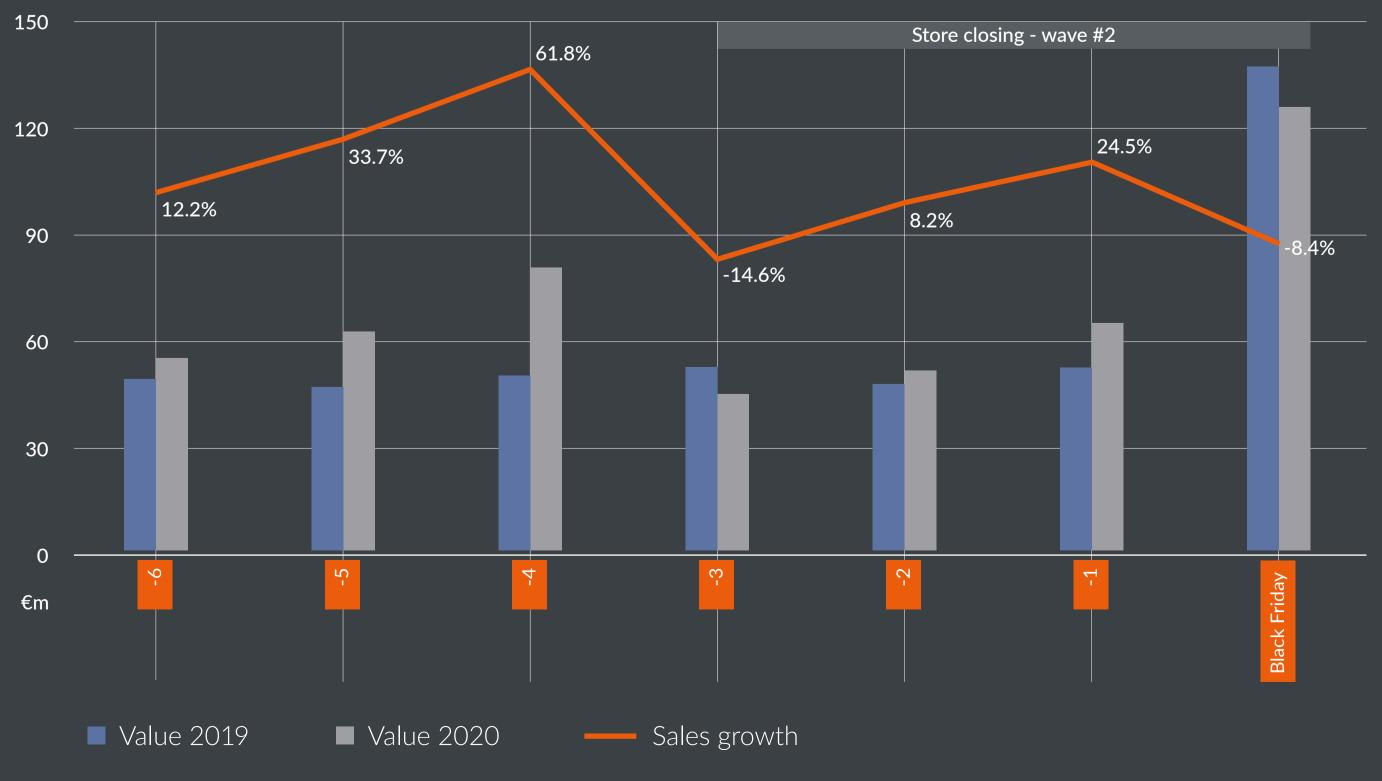




GfK Market Intelligence: Sales Tracking, weekly data, 2020

And retailers and manufacturers encouraged shopping even earlier by bringing promotions forward

Sales momentum starts earlier than ever in Belgium



GfK Market Intelligence: Sales Tracking, weekly data, 2020

For all inquiries regarding this infographic please contact Guusje van der Heijden, guusje.vanderheijden@gfk.com and Kristof.Scheys, kristof.scheys@gfk.com